



NEW

41

XL



UNBEATABLE FJORD 41XL

Spectacular and unprecedented





HIGHLIGHTS

The world's largest T-top

Largest hull windows in its class

Largest single-piece windscreen in its class

Standing headroom from the companionway throughout the living area

Soundproof sliding door to the master cabin, which can be completely darkened

Newly developed modular deck configuration

Numerous layout options below deck for endless possibilities

Several interior design styles, each with coordinated colour and material mix



6 benches x 1040 mm, 2 benches x 592 mm, 2 drawer fridges,
2 foldable tables with high low leg, cover for everything and big electric engine hatch



EVERYONE IS DIFFERENT. CREATE A YACHT AS UNIQUE AS YOU!

 $\overline{}$

freestanding furniture with **2 Paola Lenti sunbeds** 2100 x 900 mm, **4 Paola Lenti armchairs** 850 x 750 mm, **1 coffee table** 660 x 660 mm, **1 cover** for everything and big electric engine hatch



"WE HAVE DEVELOPED A COMPLETELY NEW BOAT BASED ON FJORD'S ORIGINAL DNA. THANKS TO THE NEW HULL WITH HIGHER FREEBOARD, WE HAVE CREATED SIGNIFICANTLY MORE VOLUME IN THE INTER-IOR TO MAXIMISE COMFORT AND THE SENSE OF SPACE. THE LARGE HULL WINDOWS PROVIDE PLENTY OF LIGHT AND COMPLEMENT THE ICONIC DESIGN, WHICH IS CROWNED BY THE MIGHTY T-TOP. STURDY ROOF PILLARS ARE INTEGRATED INTO THE TOPSIDES TO COMPLETE THE DESIGN-OPTIMISED INTERACTION OF HULL, SUPERSTRUCTURE AND HELM STATION. IN ADDITION TO MAXIMUM STABILITY, THIS ALSO GUARANTEES THE GREATEST POSSIBLE EASE OF MOVEMENT ON DECK."

PRODUCT MANAGER ANDREA ZAMBONINI

LOOK AT THE STARS

Sensational liveaboard experience – panoramic view due to the large hull windows

F4 >



INFINITE HORIZON

Largest single-piece windscreen & ergonomic glass-bridge helm station — state-of-the-art technology for a sharp look and maximum usability


WITH THE NEW FJORD 41 XL, POWERBOAT BRAND FJORD PRESENTS A YACHT OF SUPERLATIVES AND A COMPLETELY NEW LAYOUT CONCEPT. THE CUSTOMER BECOMES THE CHIEF DESIGNER OF THEIR OWN YACHT THANKS TO A UNIQUE MODULAR CONFIGURATION ON DECK AND A VARIABLE INTERIOR DESIGN. A NEW HULL WAS DEVELOPED TO IMPLEMENT THIS GROUND-BREAKING CONCEPT, FEATURING THE WORLD'S LARGEST T-TOP. IN ADDITION TO OUTSTANDING SUN PROTECTION, THIS CREATES THE SPACE FOR A TOP-CLASS INTERIOR AND DECK DESIGN.



BE UNIQUE. CREATE. COMPOSE. EXCITE.

The newly developed 3D-configurator

COMPOSE YOUR OWN FJORD HERE: www.fjordboats.com



THE FJORD 41 XL CAN BE ADAPTED TO THE CUSTOMER'S INDIVIDUAL WISHES. WHETHER A MINIMALIST, TIDY DECK, A LOUNGING AREA WITH DESIGNER FURNITURE, A HUGE SUNBATHING SPACE OR A FULLY EQUIPPED GALLEY - EVERYTHING IS POSSIBLE AND CAN BE FREELY COMBINED. UP TO FOUR DRIVING SEATS, FREE-STANDING ARMCHAIRS AND CHAISE LONGUES, PLUS A LARGE SUNBATHING AREA ON THE FOREDECK ROUND OFF THIS MADE-TO-MEASURE LIFESTYLE ON THE WATER. A FURTHER VISUAL HIGHLIGHT IS THE ERGONOMIC GLASS-BRIDGE HELM STATION, WHICH IS EQUIPPED WITH STATE-OF-THE-ART TECHNOLOGY FOR A SHARP LOOK AND MAXIMUM USABILITY.





DESIGN THE DECK OF YOUR DREAMS

Fjord's newly developed modular deck configuration



Sunbed 2138 mm with storage, **2 drawer fridges 2 benches** with backrest, **benches** 1 x 1040 mm, 1 x 592 mm incl. cover, **1 foldable table** with fixed leg on sb side incl. cover





1 add. galley block 1240 mm,
1 add. galley block 660 mm,
2 fridges (65 I each) and storage,
1 table foldable with high low leg,
benches 4 x 1040 mm, 2 x 592 mm,
cover for everything,
engine hatch (only with D1 or D2)

← F 7

benches 4 x 1040 mm,

2 drawer fridges,

1 table foldable with high low leg,

2 floating chairs white,

800 x 950 mm,

cover for everything,

big electric engine hatch





F8 ->

4 benches 1040 mm,
2 drawer fridges,
1 table foldable with high low leg,
2 Paola Lenti armchairs
850 x 750 mm,
cover for everything,
big electric engine hatch

←F2

Sunbed 2138 mm with storage,

- 2 drawer fridges,
- 2 benches with backrest,
- **2 benches** x 1040 mm incl. cover,
- 2 foldable tables with fixed leg incl. cover



SUPERIOR WORLD CLASS

CREATE YOUR OWN STYLE HERE: www.fjordboats.com





CREATE YOUR OWN HOME

Various layout options below deck

SET UP YOUR CABIN

Choose from among various layout options below deck



3]

LOBBY with small sofa and drawer fridge (35 l) underneath



\]

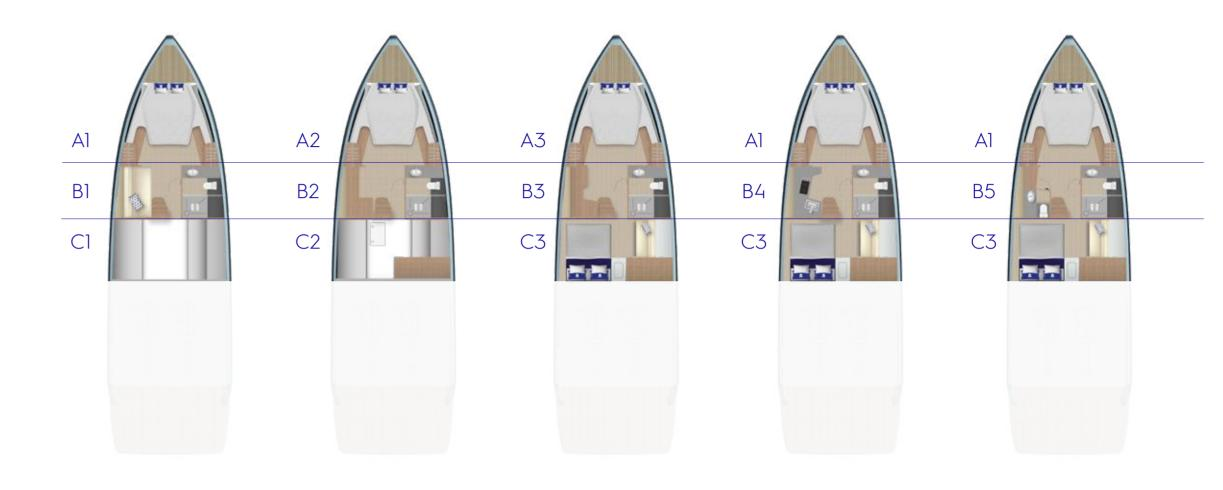
MASTER CABIN with double berth, 2 wardrobes and head with separate shower





 $\overline{3}$

GUEST CABIN with double berth, sofa & wardrobe, 3 opening portholes in deck



MASTER CABIN

with double berth standard

Al 2 wardrobes and head with separate shower

A2 with TV and antenna, 1 wardrobe on port side, 1 small wardrobe on starboard side, head with separate shower

A3 with TV and SAT antenna 1 wardrobe on port side and
1 small wardrobe on starboard side and head with separate shower

MIDSHIP SECTION

B1 lobby with small sofa and drawer fridge (35 l) underneath standard

B2 storage furniture with drawer fridge (90 I) and drawer freezer (90 I)

B3 vanity area with seat, storage furniture and fridge (65 l)

B4 galley with two-ring electric cooktop and increased 30 A shore power connection, fridge (65 I), sink with draining basin, sliding door to master cabin in main bulkhead and larger wardrobe on port side in master cabin

B5 day head on port side, fridge (65 I) sliding door to master cabin in main bulkhead and larger wardrobe on port side in master cabin

GUEST & STORAGE CABIN

C1 storage room with light

C2 storage room with storage furniture and openable hatch to deck (only with D1 or D2)

C3 guest cabin with double berth, sofa, wardrobe and 3 opening portholes in deck

LET LUXURY SURROUND YOU

Choose an interior style that expresses you

POLAR STYLE fresh / clean / calm \rightarrow





CLASSIC STYLE

timeless / muted / pure





sophisticated / balanced / cosy





SPORT CHIC STYLE

dynamic / vibrant / smart











SMART CONNECT

New FJORD technology sets
the benchmark. Made-to-measure
entertainment and instruments
that keep you in control

www.fjordboats.com



MYFJORD SAFETY CLOUD

The MyFJORD Safety Cloud enables real-time monitoring of your Fjord: anytime, any-where, simply via the app. Protect your precious yacht remotely, as if you lived on board. You can organise maintenance and service with unprecedented ease. Thanks to the electronic logbook, a smartphone is all you need to share your sailing experiences with others. In short: this system will add a whole new dimension to your sailing passion.*



¬ Sensors

Real-time monitoring of battery levels & devices.



Report Issue

Direct contact to the dealer.



Switch Control

Control of lighting and electrical devices (optional).



Maintenance

Push notifications before due dates for maintenance of all components.



Alerts

Notifications for battery, bilge, shore power, anchor, geo fencing and more.



Manuals

and operating instructions for all units and components on board.



Trip

Electronic logbook with archive and share function for social media platforms.



Insurance

Exclusive in-app offers and conclusion of all insurances around the boat by Pantaenius.

SMART SOUND

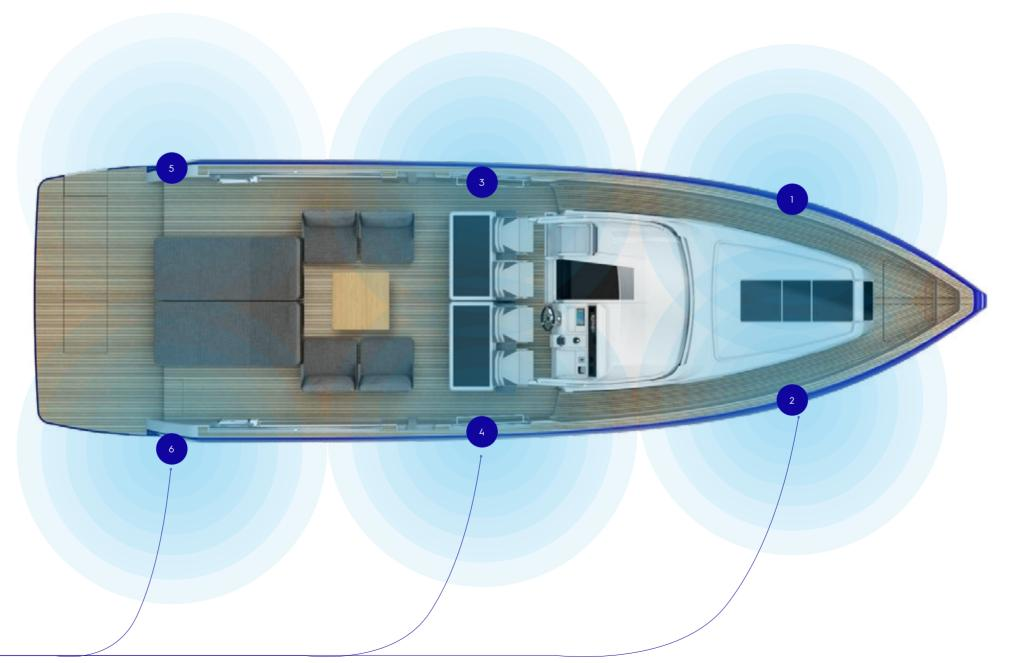
Brilliant sound meets high-class living

The first impression: brilliant clarity. Even the subtlest acoustic nuances are fully revealed. Four pairs of speakers – three on deck and one for the TV below – overwhelm with an outstandingly rich sound. Pulsating power is the second thing you'll notice. With up to 1,000 Watts of output, the elegantly-built speakers deliver a breakthrough sound that makes the air dance. And thirdly, you'll enjoy the thrill of cutting-edge technology. Control the system wirelessly, with an intuitive and flexible interface. This is the connectivity of the future.

Sunbathing on the foredeck accompanied by relaxing tracks, whilst others party in the cockpit to vibrant beats? Just split the deck into two independent sound areas. Each zone has its own flexible audio options and is intuitively controlled via touchscreen – from the chartplotter or from a smartphone.







A SUPERB TV EXPERIENCE

Immaculate viewing from all angles

The Alphatronics smart TV system as part of the MyFJORD sound theatre was designed especially for maritime needs. An innovative wide-angle LED display (178 degrees, horizontal/vertical) enables you to watch the TV screen unobstructed at every viewing position. Built-in speakers fill the master cabin with an astonishing sound. The tuner and the DVD/Blue-ray player come in a separat unit: For technical updates (based on Android operating systems) just the control box will be exchanged, the TV stays in place.



ALPHATRONICS SMART TV

The super-slim, wide-angle LED display provides an optimum view and blends seamlessly into FJORD's puristic design.

Audio Head Unit & Smart Control



LOA

Hull length

Beam

Draft max

Water tank

Fuel tank

Displacement

CE category

Max. persons

Max speed - standard engine

2x Volvo Penta D6-340

Max speed - engine option 1

2x Volvo Penta D6-380

Max speed - engine option 2

2x Volvo Penta D6-440

Design

12.81m / 42' 0"

12.15 m / 39' 10"

3.99m / 13' 1"

1.17m / 3' 10"

3551 / 74 imp gal

9001 / 198 imp gal

11.56t / 25,485lb

B / C

12 / 14

30kn

340hp

33kn

380hp

38kn

440hp

Allseas Design & FJORD

*All performance figures are given in good faith and are intended as an indication. These figures cannot be guaranteed as the top speed in particular is affected by the cleanliness of the hull, conditions of the propellers, weight carried and air/sea temperature. FJORD reserves the right to change specifications in line with the company policy of improvement through research and development. Errors and omissions expected. Please check with your dealer for a full list of inclusions. Above specifications are non-contractual. Valid from 01.07.2018





START CUSTOMISATION HERE: www.fjordboats.com